

Valparaiso at Akron Sunday, December 27, 2009 - 1 p.m. CST

> Men's Basketball Contact: Aaron Leavitt Aaron.Leavitt@valpo.edu 219.464.6953 (phone) \* 219.464.5762 (fax) 1009 Union Street \* Valparaiso, IN \* 46383 www.valpoathletics.com

# 2009-2010 CRUSADER SCHEDULE

DATE	OPPONENT	TIME	RESULT
Nov. 1	Indianapolis!	4 p.m.	L 88-83
Nov. 13	at Ball State	6 p.m.	L 88-78
Nov. 15	at #6/4 North Carolina	3 p.m.	L 88-77
Nov. 19	IU-South Bend	7:05 p.m.	W 78-56
Nov. 22	at #2/2 Michigan State #	11 a.m.	L 90-60
Nov. 27	at Georgia Southern #	6:30 p.m.	W 97-89
Nov. 28	vs. Troy #	2 p.m.	L 80-64
Nov. 29	vs. Arkansas-Fort Smith #	noon	W 86-74
Dec. 5	at #23/20 Butler *	6 p.m.	L 84-67
Dec. 9	at #5/5 Purdue	6 p.m.	L 86-62
Dec. 12	Toledo	2 p.m.	W 81-49
Dec. 19	Concordia (Wis.)	7:05 p.m.	W 83-57
Dec. 22	at IPFW	6 p.m.	L 75-72
Dec. 27	at Akron	1 p.m.	
Dec. 31	Milwaukee *	7:05 p.m.	
Jan. 2	Green Bay *	7:05 p.m.	
Jan. 8	at Detroit *	6 p.m.	
Jan. 10	at Wright State *	3 p.m.	
Jan. 14	Youngstown State *	7:05 p.m.	
Jan. 16	Cleveland State *	1 p.m.	
Jan. 21	at UIC *	7 p.m.	
Jan. 23	at Loyola *	3 p.m.	
Jan. 29	at Milwaukee *	7 p.m.	
Jan. 31	at Green Bay *	1 p.m.	
Feb. 4	Wright State *	7:05 p.m.	
Feb. 6	Detroit *	1 p.m.	
Feb. 8	UIC *	7:05 p.m.	
Feb. 11	at Cleveland State *	6 p.m.	
Feb. 13	at Youngstown State *	6:05 p.m.	
Feb. 17	Loyola *	7:05 p.m.	
Feb. 20	at TBA (BracketBusters)	TBA	
Feb. 26	Butler *	8 p.m.	
Mar. 2-9	at Horizon League Championsh		

All times Central.

Home games in bold and played at Athletics-Recreation Center. ! - indicates exhibition game

# - at Legends Classic (Campus sites/Statesboro, Ga.)
\* - indicates Horizon League game

# 2009-2010 CRUSADER ROSTER

#	Name	Pos.	Ht.	Wt.	Yr.	Hometown/High School [Prev. School]
1	Michael Rogers	G	6'6"	215	Jr.	Kingston, Jamaica/Redemption [NY] Christian
3	Hrvoje Vucic	C	7'1"	220	Fr.	Split, Croatia/Faust Vrancic
4	Cory Johnson	F	6'7"	225	R-Jr.	Duluth, Minn./Duluth East (Iowa State)
5	Cameron Witt	F	6'9"	215	So.	Launceston, Tasmania, Australia/Launceston
10	Brandon McPherson	G	6'1"	210	R-Sr.	Indianapolis, Ind./Lawrence North
11	Nick Shelton	G	5'11"	150	So.	Frankenmuth, Mich./Frankenmuth
14	Howard Little	G	6'3"	205	Jr.	Chicago, Ill./Stoneridge [Calif.] School
15	Erik Buggs	G	5'10"	155	So.	Memphis, Tenn./Mitchell
20	Tommy Kurth	G	6'1"	175	Fr.	Osceola, Ind./Penn
23	Matt Kenney	G	6'3"	205	Fr.	Mooresville, Ind./Mooresville
32	Brandon Wood	G	6'2"	190	R-So.	Kokomo, Ind./Kokomo (Highland C.C./Southern III.)
33	Chris Halvorsen	F	6'8"	190	Fr.	St. Paul, Minn./Henry Sibley
42	Milos Milosevic	F	6'7"	235	So.	Bar, Montenegro/Oakmont [Calif.] H.S. (Yuba College)
45	Ryan Broekhoff	G	6'6"	185	Fr.	Frankston, Victoria, Australia/Australian Institute of Sport
Н	ead Coach: Homer Drev	v (Willia	m Iewell	66) - 21	st seasor	at Valno (607-404 overall: 338-282 at Valno)

h: **Homer Drew** (William Jewell '66) - 21st season at Valpo (607-404 overall; 338-282 at Valpo) Associate Head Coach: **Bryce Drew** (Valparaiso '98) - 5th season

Assistant Coaches: **Luke Gore** (Bethel [Tenn.] '01) - 8<sup>th</sup> season; **Chris Sparks** (Valparaiso '00) - 3<sup>rd</sup> season

Student Assistant: **Jake Diebler** (Valparaiso '09) - 1<sup>st</sup> season Graduate Assistant: **Dan Hartfield** (Green Bay '09) - 1<sup>st</sup> season **The Matchup:** Valparaiso takes on its final non-league foe for nearly two months on Sunday afternoon, traveling to Ohio to take on Akron in a return game from last year's BracketBusters matchup.

Last Time Out: Valparaiso held a 67-56 lead with just over six minutes to play Tuesday evening in Fort Wayne, Ind., but host IPFW ended the game on a 19-5 run to defeat the Crusaders by a 75-72 count. A 10-2 spurt midway through the second half gave the Crusaders their 11 point lead, but Valpo went just 1-for-6 from the floor and committed six turnovers in the final six minutes as the Mastodons came from behind for the win. Brandon Wood led the Crusaders with 23 points on 9-of-16 shooting, including four triples, while also pulling down six rebounds. Cory Johnson added 21 points on 7-of-9 shooting and also tallied a team-high eight boards.


Series History: The Crusaders and Zips met up four times in a two-year span in the early '90s when Akron was a member of the Mid-Continent Conference, with Akron winning all four games, while Valpo captured the most recent matchup, last season on Feb. 21 by a 74-66 count. Valpo trailed by 18 with 6:29 to play in the first half, but cut the lead to five at the break and allowed the Zips to hit just six second-half field goals. Six different players finished in double figures for the Crusaders, led by 17 points on 5-for-7 shooting by Howard Little.

Following the Crusaders: As always, Tuesday's game can be heard live on the Valpo Sports Radio Network (WAKE, 1500 AM, Valparaiso; WEFM, 95.9 FM, Michigan City; WLPR, 89.1 FM, Merrillville). Veteran broadcaster Todd Ickow returns for his 19th season on play-by-play for the Crusaders, while Valpo alumnus Andy Viano will handle the color commentary. Links for the VSRN audio and live statistics can be found at www.valpoathletics.com.

#### **SPORTS MEDIA RELATIONS**

Requests to cover home games should be made through Aaron Leavitt, Associate Director of Sports Media Relations, by contacting 219-464-6953. Seating is available courtside at the ARC for working media. Media guides, game notes and statistics from both schools will be available to working media.

During the week, all player and coach interview requests should be directed to Aaron Leavitt. Media planning to attend practice should call ahead to Leavitt to confirm practice time. Game-day interviews prior to the match are not permitted. Coach Drew and requested players, as well as requested visiting personnel, will be available following the game.



Valparaiso at Akron Sunday, December 27, 2009 - 1 p.m. CST

> Men's Basketball Contact: Aaron Leavitt Aaron.Leavitt@valpo.edu 219.464.6953 (phone) \* 219.464.5762 (fax) 1009 Union Street \* Valparaiso, IN \* 46383 nvw.valpoathletics.com

# HORIZON LEAGUE STANDINGS (as of Dec. 26)

TEAM	HL	OVR
Green Bay	3-0	10-4
Detroit	2-0	8-4
Wright State	2-0	8-4
Butler	1-0	8-4
Loyola	1-1	9-2
Milwaukee	1-1	8-5
Valparaiso	0-1	5-7
Cleveland State	0-2	4-9
UIC	0-2	3-7
Youngstown State	0-3	5-6

#### **SCHEDULE**

Sunday, December 27 Valparaiso at Akron, 1 p.m. UIC at Wisconsin, 2:30 p.m.

#### Monday, December 28

Sam Houston State at Wright State, 6 p.m. Shawnee State at Detroit, 6 p.m. St. Francis (Ill.) at Loyola, 7 p.m.

#### Tuesday, December 29

Cleveland State at Kansas State, 7 p.m. Toledo at UIC, 7 p.m.

#### Wednesday, December 30

Robert Morris at Youngstown State, 6 p.m.

#### Thursday, December 31

\*Detroit at UIC, noon
\*Wright State at Loyola, 3 p.m.
\*Green Bay at Butler, 6 p.m.
\*Milwaukee at Valparaiso, 7:05 p.m.

Knocking Down Shots: Valpo connected on exactly 50% (25-for-50) of its shots from the floor against IPFW on Tuesday, continuing its recent trend of sharp shooting. After hitting half their shots or better in just two of their first six games of the year, the Crusaders have hit at a .500 or better clip in five of their last six contests. With their recent success hitting from the field, Valpo now leads the Horizon League in field goal percentage at .476.

Multiple Threats: The Crusader offense, which leads the Horizon League with an average of 75.4 points/game, features three players averaging at least 11.7 PPG, and against IPFW, two of them scored at least 20 points, the fourth time that has happened this season. Brandon Wood, who leads the league with 20.5 PPG, went for 25 in the season opener at Ball State and was joined by Cory Johnson, who is fourth in the league in scoring at 16.3 PPG, with 21 points. Wood then dropped 30 on #6/4 North Carolina while Brandon McPherson, averaging 11.7 PPG, scored 20 as well versus the Tar Heels. Most recently, Wood tallied 21 points and Johnson 20 against Concordia, and the duo went for 23 and 22 points, respectively, at IPFW.

**Grabbing the Boards:** Valpo has acquitted itself well in the rebounding department recently, outpacing its opponent in the category for the third straight game on Tuesday with a 36-33 advantage at IPFW. In fact, after being outrebounded by 32 rebounds over the first four games of the season, the Crusaders have enjoyed a 19-rebound advantage over their opponents in the past eight games. Against the Mastodons, four different Valpo players tallied at least six rebounds, led by eight rebounds from Cory Johnson.

Enjoying Easy Wins: Valpo enjoyed two very easy victories in two of its past three games, beating Toledo by 32 and Concordia by 26. It marks the first time since January 2/7, 2006, when the Crusaders downed Oakland by 31 and Longwood by 32, that Valpo has beaten back-to-back opponents by at least 25 points. In addition, the 32-point win over Toledo matched the largest win by a Crusader squad over another D-I school in the last eight seasons.

# HORIZON LEAGUE STATISTICS (as of Dec. 26)

SIAIISTICS (as of Dec. 26)						
1. 2. 3. 4. 5.		<b>PPG 20.5</b> 18.2 16.9 <b>16.3</b> 15.9				
1. 2. 4. 4.	Andy Polka - Loyola Gordon Hayward - Butler Eli Holman - Detroit Randy Berry - UWGB Cory Johnson - Valpo	9.5 9.3 9.3 7.3 <b>6.8</b>				
1. 2. 3. 4. 5.		5.1 4.4 3.8 3.8 3.6				
1. 2. 3.	ELD GOAL PCT. Eli Holman - Detroit Cory Johnson - Valpo Brandon Wood - Valpo Geoff McCammon - Loyola Sirlester Martin - YSU	<b>FG%</b> .615 .585 .509 .506 .491				
1. 2. 4. 5.	Ja'Rob McCallum - UWM Marcus Thomas - Loyola	<b>3PT%</b> .500 .481 .481 .469 .453				
FF 1. 2. 3. 4. 5.		FT% .895 .879 .877 .848 .846				


**Division I Scoring Record:** Since Valparaiso made its move to the Division I ranks in the late 1970's, the Crusaders have had a number of players who could fill up the scoring column. Names like Lubos Barton, David Redmon, Casey Schmidt, Tracy Gipson, Raitis Grafs, Dan Oppland and of course Bryce Drew reside atop the Crusaders' career points and points per game charts. None of them, however, have scored as many points in a single game as Brandon Wood did Nov. 27 at Georgia Southern. Wood connected on 13-of-18 from the floor, including three 3-pointers, and 10-of-12 from the foul line to score a Valpo Division I record 39 points, also setting a new Legends Classic single-game scoring mark.

**Tri-Captains:** Head coach Homer Drew has appointed a trio of Crusaders to serve as captains for the 2009-2010 season. Fifth-year senior Brandon McPherson, redshirt-junior Cory Johnson and junior Howard Little will represent the Crusaders in that capacity this year. For McPherson, it is the fourth straight season he has been tabbed a captain.

# **HEAD COACH HOMER DREW**

Dr. Homer Drew has built a championship legacy at Valpo and developed a program considered by many to be among the best at the NCAA Division I mid-major level. One of the longest-tenured head coaches in the country, the 2009-2010 season marks the seventh season in Drew's second stint at the helm of the Crusader program, and 21st season at Valpo overall.

Drew ranks seventh among active Division I head coaches in career victories with 602 wins; a number which places him 32nd all-time among coaches with at least 10 years of Division I coaching experience. Drew surpassed the 600-win milestone for his career during the 2008-09 campaign with a 71-47 victory over Loyola on Feb. 13, 2009. He also coached his 1,000th game overall as a head coach in Valpo's Horizon League Championship matchup with Wright State last year.



Valparaiso at Akron

Sunday, December 27, 2009 - 1 p.m. CST

Men's Basketball Contact: Aaron Leavitt Aaron.Leavitt@valpo.edu 219.464.6953 (phone) \* 219.464.5762 (fax) 1009 Union Street \* Valparaiso, IN \* 46383 www.valpoathletics.com

# CRUSADER ALL-TIME LEADERS POINTS

	NAME	YEARS	POINT
1.	Bryce Drew	1994-98	2,142
2.	Tracy Gipson	1989-93	1,785
3.	Dan Oppland	2002-06	1,780
4.	Lubos Barton	1998-02	1,675
5.	Raitis Grafs	1999-03	1,621
6.	Bruce Lindner	1967-70	1,539
7.	Dick Jones	1965-68	1,520
8.	Harry Bell	1984-88	1,508
9.	David Redmon	1992-95	1,470
10.	Jim Ford	1985-89	1,436
11.	John Wolfenberg	1970-73	1,430
12.	Jeff Simmons	1978-82	1,395
13.	Mike Jones	1986-90	1,378
14.	Milo Stovall	1998-02	1,345
15.	Chuck Kriston	1960-63	1,287
16.	Darryl Ashby	1974-78	1,247
17.	Lance Barker	1991-95	1,196
18.	Scott Anselm	1985-89	1,195
19.	Vern Curtis	1964-67	1,190
20.	Urule Igbavboa	2005-pres.	1,182

## **REBOUNDS**

	NAME	YEARS	BOARD
1.	Chris Ensminger	1992-96	910
2.	Raitis Grafs	1999-03	841
3.	Dan Oppland	2002-06	782
4.	Lubos Barton	1998-02	753
5.	Urule Igbavboa	2005-09	706
6.	Joaquim Gomes	2000-04	704
7.	John Wolfenberg	1970-73	702
8.	Jeff Simmons	1978-82	681
9.	Darryl Ashby	1974-78	662
10.	Harry Bell	1984-88	647
11.	Jim Ford	1985-89	641
12.	Ken Rakow	1964-67	622
13.	Wally Schultz	1970-73	584
14.	Bill Jenkins	1994-98	574
15.	Zoran Viskovic	1996-99	551
16.	Joel Oberman	1971-75	546
	Jon Robisch	1961-64	546
18.	Jim Stueve	1982-86	545
19.	Donald Bielke	1951-53	521
	Max Kipfer	1975-79	521

#### **STEALS**

	<b>U</b> 1		
	NAME	YEARS	STEALS
1.	Lubos Barton	1998-02	190
2.	Bryce Drew	1994-98	186
3.	Ali Berdiel	2001-06	176
4.	Scott Anselm	1985-89	174
5.	Milo Stovall	1998-02	165
6.	John McIlvain	1980-84	157
7.	Jamie Sykes	1993-98	150
8.	Raitis Grafs	1999-03	142
9.	Tracy Gipson	1989-93	138
10.	Jake Diebler	2005-pres.	130

Wood Scores in Bunches...: Redshirt sophomore guard Brandon Wood has proven to be among the most prolific scorers the Crusaders have seen in their D-I history, scoring 30 or more points twice already to join Bryce Drew and Dan Oppland as the only players in the last 15 years to score 30 multiple times in a career. Wood, who currently paces the Horizon League with 20.5 points/game and also ranks third in the league in field goal percentage, also has reached at least 20 points on five other occasions, including a game-high 23 last time out at IPFW.

...and Fills Up the Stat Sheet: But the sophomore has show-cased his ability to do more than just score recently. Wood pulled down a team-high nine rebounds at #5/5 Purdue before tallying five rebounds and six assists against Toledo, six rebounds and six assists versus Concordia and six rebounds at IPFW. In fact, over the last four games, he is averaging 19.5 points, 6.5 rebounds and 3.5 assists per game. On the year, he is second on the team in rebounding (4.8 RPG) and third in assists (2.0 APG).

Johnson Works Down Low: Redshirt junior Cory Johnson has been a consistent force in the paint so far for the Crusaders, pacing Valpo on the glass in eight games and reaching double figures in scoring on 11 occasions. Most recently, Johnson was 7-for-9 from the floor en route to 22 points at IPFW, while also pulling down a team-best eight rebounds. On the year, Johnson ranks second in the league in field goal percentage (.585), fourth in scoring (16.3 PPG) and fifth in rebounding (6.8 RPG).

If It Goes Up, It Goes In: Johnson has been on an extended hot streak from the floor over Valpo's last six games. In that time, the redshirt junior has connected on 44-of-63 (.698) shots from the floor while averaging 18.5 PPG. In fact, Johnson has hit at a .692 or better clip from the field in five of those six games, the only outlier being a 3-of-7 performance at Purdue. On the year, he has connected on at least 60% of his field goal attempts in seven games.

**Broekhoff Bombs Away:** Freshman guard Ryan Broekhoff enjoyed the best game of his young career against Concordia last Saturday. Broekhoff played 17 minutes off the bench in the win over the Falcons and hit six shots from the field, including a quartet of 3-pointers, to set a new career best with 17 points. The freshman also pulled down a game-high eight rebounds. He followed with a solid performance at IPFW on Tuesday, getting to the foul line six times en route to seven points while also dishing out a game-high four assists.

Quickly: The Crusaders continue to lead the league in assists (16.4 APG) despite having just nine helpers at IPFW, matching a season low ... it has been a total team effort in the assist column though, as Brandon McPherson leads the team with just 2.8 APG on the season ... Valpo also ranks second in the Horizon League in steals (8.6 SPG) and has registered at least six thefts in every game this year ... Howard Little and Tommy Kurth each set season highs in rebounds at IPFW, pulling down seven and six boards, respectively ... four different Crusaders (McPherson, Wood, Brockhoff, Michael Rogers) are connecting on at least 40% of their 3-point attempts on the season and all rank among the top-15 in the Horizon League in the category.

# CRUSADER ALL-TIME LEADERS ASSISTS

	NAME	YEARS	ASTS
1.	Bryce Drew	1994-98	626
2.	John McIlvain	1980-84	582
3.	Ali Berdiel	2001-06	507
4.	Jarryd Loyd	2004-08	405
5.	Todd Smith	1985-89	368
6.	Scott Anselm	1985-89	360
	Lubos Barton	1998-02	360
8.	Jamie Sykes	1993-98	359
9.	Rob Cavanaugh	1990-94	329
10.	Tracy Gipson	1989-93	316
11.	Milo Stovall	1998-02	295
12.	Jared Nuness	1997-02	290
13.	Tim Hostetler	1974-78	284
14.	Greg Tonagel	1998-04	280
15.	Brandon McPherson	2005-pres.	249
16.	Ron Howard	2003-06	247
17.	Jake Diebler	2005-09	225
18.	Mike Jones	1986-90	217
19.	Darryl Ashby	1974-78	201
20.	Randy Okrzesik	1980-82	200

# FIELD GOAL PCT.

	NAME	YEARS	FG%
1.	Zoran Viskovic	1996-99	59.5%
2.	Ivan Vujic	1998-00	56.3%
3.	Raitis Grafs	1999-03	55.7%
4.	Urule Igbavboa	2005-pres.	53.6%
5.	Chris Ensminger	1992-96	52.3%
6.	Morris Smith*	1979-81	52.2%
7.	Dan Oppland	2002-06	51.7%
8.	Jeff Simmons	1978-82	51.5%
9.	Bill Jenkins	1994-98	50.4%
10.	Anthony Allison	1994-96	50.1%
	Minimum 500	field goal attempt	


Minimum 500 field goal attempts

\* - Failed to meet min. attempts requirement, but retains position when given minimum

# THREE-POINT PCT.

			<b>V</b> 1.
	NAME	YEARS	3PT%
1.	Samuel Haanpää	2006-08	44.5%
2.	Bryce Drew	1994-98	43.5%
	Shawn Huff	2004-08	43.5%
4.	Lance Barker	1991-95	42.8%
5.	Seth Colclasure	2002-06	42.6%
6.	Rob Cavanaugh	1990-94	42.3%
7.	Brandon McPherson	2005-pres.	41.3%
8.	Casey Schmidt	1992-94	41.0%
9.	Mike Jones	1986-90	40.9%
10.	Scott Anselm	1985-89	39.1%
	3.60		

Minimum 150 career attempts



Valparaiso at Akron

Sunday, December 27, 2009 - 1 p.m. CST

Men's Basketball Contact: Aaron Leavitt

Aaron.Leavitt@valpo.edu 219.464.6953 (phone) \* 219.464.5762 (fax) 1009 Union Street \* Valparaiso, IN \* 46383 nvnv.valpoathletics.com

# **TEAM COMPARISON**

		10011
	VALPO	<b>AKRON</b>
Record	5-7	8-3
Points Scored	75.4	69.6
Points Allowed	76.3	60.8
First Half Pts.	35.1	31.6
Second Half Pts.	40.3	38.0
FG%	47.6%	44.0%
Opp. FG%	47.2%	39.4%
3-pt. %	38.1%	35.3%
Opp. 3-pt. %	39.9%	34.6%
Free Throw %	69.2%	59.1%
Total Rebounds	31.9	36.8
Offensive Rebs.	10.3	12.7
Reb. Margin	-1.1	+4.2
Assists	16.4	14.6
Turnovers	14.1	13.5
TO Forced	14.7	15.6
Steals	8.6	6.3
Blocks	2.1	3.7
Fouls	21.2	19.2
Home Attendance	2,723	2,347

			C.	AIVII	0	1-G <i>F</i>	<b>₹IVI</b>					
OPPONENT	DATE	SCORE	W/L	FG-FGA	PCT	3FG-FGA	PCT	FT-FTA	PCT	REB	ASST	TO
at Ball State	11/13	88-78	L	27-63	.429	7-22	.318	17-24	.708	29	18	9
at #6/4 UNC	11/15	88-77	L	29-67	.433	12-27	.444	7-10	.700	23	14	9
IU-South Bend	11/19	78-56	W	26-51	.510	7-19	.368	19-29	.655	38	13	19
at #2/2 Mich. St.	11/22	90-60	L	21-64	.328	4-23	.174	14-21	.667	31	12	9
at Georgia Southern	11/27	97-89	W	31-55	.564	9-17	.529	26-32	.813	34	23	19
vs. Troy	11/28	80-64	L	23-60	.383	9-27	.333	9-13	.692	31	16	14
vs. ArkFort Smith	11/29	86-74	W	35-60	.583	8-17	.471	8-14	.571	34	24	11
at #23/20 Butler *	12/5	84-67	L	24-45	.533	7-15	.467	12-15	.800	20	14	15
at #5/5 Purdue	12/9	86-62	L	19-45	.422	5-18	.278	19-24	.792	28	9	18
Toledo	12/12	81-49	W	31-59	.525	12-23	.522	7-13	.538	34	18	9
Concordia	12/19	83-57	W	33-62	.532	8-19	.421	9-15	.600	45	27	19
at IPFW	12/22	75-72	L	25-50	.500	5-17	.294	17-27	.630	36	9	18

CAME DV CAME

# 2009-10 TEAM MILESTONES


Most points 97, at Georgia Southern Fewest points 60, at Michigan St. 90, at Michigan St. Most points allowed Fewest points allowed 49, Toledo Highest FG percentage .583, vs. Ark.-Fort Smith Lowest FG percentage .328, at Michigan St. Highest opponent FG percentage .578, at Ball St. Lowest opponent FG percentage .310, Concordia Most three-pointers made 12, twice Most three-pointers attempted 27, twice 11, vs. Ark.-Fort Smith Most three-point makes allowed Fewest three-point makes allowed 1, Toledo Most free throws made 26, at Georgia Southern Most free throws attempted 32, at Georgia Southern Most free throw makes allowed 32, at Ball St. 9, IUSB Fewest free throw makes allowed Most rebounds 45, Concordia Most offensive rebounds 16, Concordia Fewest rebounds 20, at Butler Most rebounds allowed 45, at Michigan St. Fewest rebounds allowed 21, at Butler Most assists 27, Concordia Fewest assists 9, twice 19, three times Most turnovers 9, four times Fewest turnovers Most turnovers forced 20, at Georgia Southern 9, at Butler Fewest opponent turnovers Most fouls 30, at Ball St. Fewest fouls 14, IUSB

# **2009-10 INDIVIDUAL MILESTONES**

39, Wood at Georgia Southern Most points, game Most points, half 21, Wood at Georgia Southern (1st) Highest FG% (min. 5 att.) .778, twice (M.R. Johnson at IPFW) Highest 3PT% (min. 3 att.) .833, McPherson IUSB Highest FT% (min. 4 att.) 1.000, four times (M.R. Wood at Purdue) Most rebounds 12, Johnson IUSB Most assists 7, Kenney vs. Ark.-Fort Smith 7, Johnson at IPFW Most turnovers 5, Johnson at Purdue Most steals Most blocks 3, Johnson vs. Ark.-Fort Smith Most minutes played 36, Wood at Georgia Southern

# VALPO'S RECORD WHEN...

Shooting better than opp.	5-1
Shooting worse than opp.	0-6
Leading at halftime	4-0
Trailing at halftime	1-7
Outrebounding opp.	4-1
Outrebounded by opp.	1-6
Scoring 75+ points	5-2
Scoring 70-74 points	0-1
Scoring 60-69 points	0-4
Scoring less than 60	
Committing more TOs	4-4
Committing fewer TOs	1-3
Game decided by 5 or less pts.	0-1
Game decided by 6-10 pts.	1-1
Game decided by 11-15 pts.	1-1
Game decided by 15+ pts.	3-4
Making more threes than opp.	2-3



Valparaiso at Akron

Sunday, December 27, 2009 - 1 p.m. CST

Men's Baskethall Contact: Aaron Leavitt Aaron.Leavitt@valpo.edu 219.464.6953 (phone) \* 219.464.5762 (fax) 1009 Union Street \* Valparaiso, IN \* 46383 www.valpoathletics.com

и	MI	$\sim$ 11	$\Lambda =$	_		$\sim$	$\Box$
	I WII	=		1 5	4011	83	7.5

#### Jr. G 6-6 215 lbs.

Season Highs		Career Highs	
Points	12, at Butler (12/5/09)	Points	23, Marian (11/15/08)
Rebounds	6, IUSB (11/19/09)	Rebounds	15, Wright St. (1/10/09)
Assists	3, Concordia (12/19/09)	Assists	6, Green Bay (1/24/09)
FG Made	4, three times (M.R. 12/19/09)	FG Made	11, Marian (11/15/08)
3Pt Made	3, twice (M.R. 12/12/09)	3Pt Made	5, Wright St. (3/1/08)
FT Made	4, at Georgia Southern (11/27/09)	FT Made	4, four times (M.R. 11/27/09)

# 3 HRVOJE VUCIC

#### Fr. C 7-1 220 lbs.

Season Highs		Career H	lighs
Points	None	Points	None
Rebounds	None	Rebounds	None
Assists	None	Assists	None
FG Made	None	FG Made	None
3Pt Made	None	3Pt Made	None
FT Made	None	FT Made	None

# **CORY JOHNSON**

Season Highs

R-Jr. F 6-7 225 lbs.

#### Career Highs (at Valpo)

Points	26, vs. ArkFort Smith (11/29/09)	Points 26, vs. 1	ArkFort Smith (11/29/09)
Rebounds	12, IUSB (11/19/09)	Rebounds	12, IUSB (11/19/09)
Assists	4, at North Carolina (11/15/09)	Assists 4, at	North Carolina (11/15/09)
FG Made	12, vs. ArkFort Smith (11/29/09)	FG Made 12, vs. a	ArkFort Smith (11/29/09)
3Pt Made	None	3Pt Made	None
FT Made	8, at IPFW (12/22/09)	FT Made	8, at IPFW (12/22/09)

### CAMERON WITT

### So. F 6-9 215 lbs.

	Season riigiis		Career rights
Points	6, vs. Troy (11/28/09)	Points	16, Marian (11/15/08)
Rebounds	3, vs. Troy (11/28/09)	Rebounds	7, twice (M.R. 2/18/09)
Assists	4, at North Carolina (11/15/09)	Assists	4, twice (M.R. 11/15/09)
FG Made	3, vs. Troy (11/28/09)	FG Made	8, Marian (11/15/08)
3Pt Made	None	3Pt Made	1, three times (M.R. 2/7/09)
FT Made	None	FT Made	3, twice (M.R. 2/21/09)

#### **0** BRANDON McPHERSON R-Sr. G 6-1 210 lbs.

#### Season Highs Career Highs

	0		O
Points	25, IUSB (11/19/09)	Points	25, IUSB (11/19/09)
Rebounds	5, Concordia (12/19/09)	Rebounds	6, twice (M.R. 2/1/07)
Assists	6, twice (M.R. 11/27/09)	Assists	9, Marquette (11/27/06)
FG Made	7, twice (M.R. 11/19/09)	FG Made	8, at Evansville (12/5/06)
3Pt Made	5, IUSB (11/19/09)	3Pt Made	5, three times (M.R. 11/19/09)
FT Made	6, twice (M.R. 11/19/09)	FT Made	8, twice (M.R. 12/23/06)

#### 11 NICK SHELTON

#### So. G 5-11 150 lbs.

Season Highs		Career Highs		
2, at Michigan St. (11/22/09)	Points	2, twice (M.R. 11/22/09)		
1, Concordia (12/19/09)	Rebounds	1, six times (M.R. 12/19/09)		
1, Toledo (12/12/09)	Assists	1, Toledo (12/12/09)		
1, at Michigan St. (11/22/09)	FG Made	1, at Michigan St. (11/22/09)		
None	3Pt Made	None		
None	FT Made	2, Detroit (1/8/09)		
	2, at Michigan St. (11/22/09) 1, Concordia (12/19/09) 1, Toledo (12/12/09) 1, at Michigan St. (11/22/09) None	2, at Michigan St. (11/22/09) Points 1, Concordia (12/19/09) Rebounds 1, Toledo (12/12/09) Assists 1, at Michigan St. (11/22/09) FG Made None 3Pt Made		

Points

Assists

Rebounds

FG Made

3Pt Made FT Made

# 4 HOWARD LITTLE

#### Jr. G 6-3 205 lbs.

#### Season Highs Career Highs

Points	14, at Butler (12/5/09)	Points	28, Green Bay (1/24/09)
Rebounds	7, at IPFW (12/22/09)	Rebounds	14, vs. Iona (11/22/08)
Assists	5, Concordia (12/19/09)	Assists	5, Concordia (12/19/09)
FG Made	6, at Butler (12/5/09)	FG Made	9, Green Bay (1/24/09)
3Pt Made	2, twice (M.R. 11/29/09)	3Pt Made	6, Green Bay (1/24/09)
FT Made	2, three times (M.R. 12/5/09)	FT Made	6, Akron (2/21/09)

# 15 ERIK BUGGS

#### So. G 5-10 155 lbs.

#### Season Highs

Points	5, IUSB (11/19/09)
Rebounds	3, vs. ArkFort Smith (11/29/09)
Assists	4, vs. Troy (11/28/09)
FG Made	1, three times (M.R. 11/29/09)
3Pt Made	1, vs. ArkFort Smith (11/29/09)
FT Made	3, IUSB (11/19/09)

#### Career Highs 16, vs. San Diego (11/21/08)

7. Milwaukee (1/22/09) 8, at UCF (12/22/08) 6, three times (M.R. 1/22/09) 3, vs. San Diego (11/21/08) 4. UCF (11/18/08)

#### 20 TOMMY KURTH Fr. G 6-1 175 lbs.

#### Season Highs Career Highs

	Season riigns		Career ringins
Points	6, at Butler (12/5/09)	Points	6, at Butler (12/5/09)
Rebounds	6, at IPFW (12/22/09)	Rebounds	6, at IPFW (12/22/09)
Assists	5, at Ball St. (11/13/09)	Assists	5, at Ball St. (11/13/09)
FG Made	2, at Butler (12/5/09)	FG Made	2, at Butler (12/5/09)
3Pt Made	2, at Butler (12/5/09)	3Pt Made	2, at Butler (12/5/09)
FT Made	1, twice (M.R. 12/12/09)	FT Made	1, twice (M.R. 12/12/09)

## 23 MATT KENNEY

#### Fr. G 6-3 205 lbs.

#### Season Highs

Points	11, vs. Troy (11/28/09)
Rebounds	3, four times (M.R. 12/12/09)
Assists	7, vs. ArkFort Smith (11/29/09)
FG Made	3, three times (M.R. 12/9/09)
3Pt Made	3, vs. Troy (11/28/09)
FT Made	3 at Purdue (12/9/09)

#### Career Highs Points

11, vs. Troy (11/28/09) Rebounds 3, four times (M.R. 12/12/09) 7, vs. Ark.-Fort Smith (11/29/09) 3, three times (M.R. 12/9/09) FG Made 3Pt Made 3, vs. Troy (11/28/09) FT Made 3, at Purdue (12/9/09)

#### **BRANDON WOOD**

#### R-So. G 6-2 190 lbs.

#### Season Highs

Points 39, at Georgia Southern (11/27/09) 9, twice (M.R. 12/9/09) Rebounds Assists 6, twice (M.R. 12/19/09) FG Made 13, at Georgia Southern (11/27/09) 3Pt Made 6, at North Carolina (11/15/09) FT Made 10, at Georgia Southern (11/27/09)

#### Career Highs (at Valpo)

Points 39, at Georgia Southern (11/27/09) 9, twice (M.R. 12/9/09) Rebounds Assists 6, twice (M.R. 12/19/09) FG Made 13, at Georgia Southern (11/27/09) 3Pt Made 6, at North Carolina (11/15/09) FT Made 10, at Georgia Southern (11/27/09)

#### **CHRIS HALVORSEN**

## Fr. F 6-8 190 lbs.

Assists

Rebounds Assists FG Made 3Pt Made FT Made

Season Highs 4, Toledo (12/12/09) 2, three times (M.R. 12/19/09) 2, twice (M.R. 12/19/09) 2, Toledo (12/12/09)

1, twice (M.R. 12/9/09)

Points Rebounds Assists FG Made 3Pt Made FT Made

# Career Highs

4, Toledo (12/12/09) 2, three times (M.R. 12/19/09) 2, twice (M.R. 12/19/09) 2, Toledo (12/12/09) 1, twice (M.R. 12/9/09)

#### 2 MILOS MILOSEVIC So. F 6-7 235 lbs.

#### Season Highs Career Highs

Fomits	4, VS. 110y (11/20/09)	Fomt
Rebounds	3, vs. Troy (11/28/09)	Rebo
Assists	2, IUSB (11/19/09)	Assist
FG Made	2, vs. Troy (11/28/09)	FG M
3Pt Made	None	3Pt M
FT Made 1	at Georgia Southern (11/27/09)	FT M

	Carcer Trigits
Points	4, vs. Troy (11/28/09)
Rebounds	3, vs. Troy (11/28/09)
Assists	2, IUSB (11/19/09)
FG Made	2, vs. Troy (11/28/09)
3Pt Made	None
FT Made 1	, at Georgia Southern (11/27/09)

# **45** RYAN BROEKHOFF

# Fr. G 6-6 185 lbs.

	Season Highs		Career Highs
Points	17, Concordia (12/19/09)	Points	17, Concordia (12/19/09)
Rebounds	8, Concordia (12/19/09)	Rebounds	8, Concordia (12/19/09)
Assists	4, at IPFW (12/22/09)	Assists	4, at IPFW (12/22/09)
FG Made	6, Concordia (12/19/09)	FG Made	6, Concordia (12/19/09)
3Pt Made	4, Concordia (12/19/09)	3Pt Made	4, Concordia (12/19/09)
FT Made	5, at IPFW (12/22/09)	FT Made	5, at IPFW (12/22/09)

# 2009-2010 Valparaiso Basketball Valparaiso Combined Team Statistics (as of Dec 22, 2009) All games

RECORD:	OVERALL	HOME	AWAY	NEUTRAL
ALL GAMES	5-7	3-0	1-6	1-1
CONFERENCE	0-1	0-0	0-1	0-0
NON-CONFERENCE	5-6	3-0	1-5	1-1

					Total		3-Poi	nt	F-Thro	W		Rebou	nds									
##	Player	gp-gs	min	avg	fg-fga	fg%	3fg-fga	3fg%	ft-fta	ft%	off	def	tot	avg	pf	dq	а	to	blk	stl	pts	avg
32	WOOD, Brandon	12-11	362	30.2	86-169	.509	27-63	.429	47-62	.758	14	44	58	4.8	25	1	24	33	2	12	246	20.5
04	JOHNSON, Cory	12-12	336	28.0	76-130	.585	0-4	.000	44-69	.638	36	45	81	6.8	30	1	16	27	9	17	196	16.3
10	McPHERSON, Brando	12-10	334	27.8	44-103	.427	24-53	.453	28-33	.848	4	19	23	1.9	35	1	34	24	1	8	140	11.7
01	ROGERS, Michael	12-3	199	16.6	25-53	.472	12-30	.400	9-12	.750	11	17	28	2.3	14	0	12	14	2	9	71	5.9
45	BROEKHOFF, Ryan	12-6	161	13.4	24-54	.444	14-34	.412	9-12	.750	10	18	28	2.3	15	0	13	7	3	6	71	5.9
14	LITTLE, Howard	12-8	289	24.1	28-68	.412	5-22	.227	9-17	.529	17	32	49	4.1	31	2	20	14	3	19	70	5.8
23	KENNEY, Matt	12-5	226	18.8	15-37	.405	4-17	.235	10-14	.714	7	16	23	1.9	24	0	28	7	1	11	44	3.7
20	KURTH, Tommy	11-4	193	17.5	7-19	.368	6-16	.375	2-6	.333	1	18	19	1.7	17	0	19	7	1	13	22	2.0
15	BUGGS, Erik	6-1	80	13.3	3-5	.600	1-3	.333	3-4	.750	0	7	7	1.2	15	2	13	10	0	4	10	1.7
05	WITT, Cameron	11-0	103	9.4	7-25	.280	0-1	.000	0-0	.000	2	11	13	1.2	31	1	9	12	2	1	14	1.3
42	MILOSEVIC, Milos	10-0	70	7.0	5-13	.385	0-1	.000	1-2	.500	2	9	11	1.1	14	0	3	3	1	1	11	1.1
33	HALVORSEN, Chris	8-0	35	4.4	3-4	.750	0-0	.000	2-5	.400	1	5	6	8.0	3	0	5	4	0	1	8	1.0
11	SHELTON, Nick	6-0	12	2.0	1-1	1.000	0-0	.000	0-1	.000	1	0	1	0.2	0	0	1	3	0	1	2	0.3
	Team										18	18	36					4				
	Total	12	2400		324-681	.476	93-244	.381	164-237	.692	124	259	383	31.9	254	8	197	169	25	103	905	75.4
	Opponents	12	2400		306-648	.472	81-203	.399	221-321	.688	128	268	396	33.0	211	-	168	176	46	85	916	76.3

TEAM STATISTICS	VALPO	OPP
SCORING	905	916
Points per game	75.4	76.3
Scoring margin	-0.9	-
FIELD GOALS-ATT	324-681	306-648
Field goal pct	.476	.472
3 POINT FG-ATT	93-244	81-203
3-point FG pct	.381	.399
3-pt FG made per game	7.8	6.8
FREE THROWS-ATT	164-237	221-321
Free throw pct	.692	.688
F-Throws made per game	13.7	18.4
REBOUNDS	383	396
Rebounds per game	31.9	33.0
Rebounding margin	-1.1	-
ASSISTS	197	168
Assists per game	16.4	14.0
TURNOVERS	169	176
Turnovers per game	14.1	14.7
Turnover margin	+0.6	-
Assist/turnover ratio	1.2	1.0
STEALS	103	85
Steals per game	8.6	7.1
BLOCKS	25	46
Blocks per game	2.1	3.8
ATTENDANCE	8169	60753
Home games-Avg/Game	3-2723	7-8513
Neutral site-Avg/Game	-	2-581

Score by Periods	1st	2nd	Totals
Valparaiso	421	484	905
Opponents	438	478	916

Date	Opponent		Score	Att.
11/13/09	at Ball State	L	78-88	4175
11/15/09	at #6/4 North Carolina	L	77-88	17020
11/19/09	IU-SOUTH BEND	W	78-56	2468
11/22/09	at #2/2 Michigan State	L	60-90	14759
11/27/09	at Georgia Southern	W	97-89	1587
11/28/09	vs Troy	L	64-80	598
11/29/09	vs Arkansas-Fort Smith	W	86-74	564
* 12/5/09	at #23/20 Butler	L	67-84	6125
12/09/09	at #5/5 Purdue	L	62-86	14034
12/12/09	TOLEDO	W	81-49	3278
12/19/09	CONCORDIA (WIS.)	W	83-57	2423
12/22/09	at IPFW	L	72-75	1891

<sup>\* -</sup> Conference game

# Official Basketball Box Score -- Game Totals -- Final Statistics Valparaiso vs IPFW 12/22/09 7:00 PM EST at Fort Wayne, IN, Memorial Coliseum

#### Valparaiso 72 • 5-7

			Total	3-Ptr		Re	boun	ds į							
##	Player		FG-FGA	FG-FGA	FT-FTA	Off	Def	Tot	PF	TP	Α	TO	Blk	Stl	Min
04	JOHNSON, Cory	*	7-9	0-0	8-13	4	4	8	4	22	0	7	0	1	34
10	McPHERSON, Brandon	*	3-10	0-3	2-2	0	1	1	5	8	2	3	0	0	31
14	LITTLE, Howard	*	2-5	0-1	1-2	1	6	7	5	5	0	1	0	1	26
20	KURTH, Tommy	*	1-4	1-3	0-0	1	5	6	1	3	1	2	0	1	27
32	WOOD, Brandon	*	9-16	4-7	1-4	2	4	6	3	23	1	3	0	1	31
01	ROGERS, Michael		1-1	0-0	0-0	1	0	1	4	2	0	1	1	0	10
05	WITT, Cameron		0-0	0-0	0-0	0	1	1	0	0	0	0	0	0	1
23	KENNEY, Matt		1-2	0-1	0-0	0	2	2	4	2	1	0	0	1	20
45	BROEKHOFF, Ryan		1-3	0-2	5-6	1	1	2	1	7	4	0	1	2	20
	Team					1	1	2				1			
	Totals		25-50	5-17	17-27	11	25	36	27	72	9	18	2	7	200

FG % 1st Half: 11-26 42.3% 2nd half: 14-24 58.3% 50.0% Game: 25-50 3FG % 1st Half: 1-6 16.7% 2nd half: 5-17 4-11 36.4% Game: 29.4% FT % 1st Half: 7-14 50.0% 2nd half: 10-13 76.9% Game: 17-27 63.0% Deadball Rebounds 6

#### **IPFW 75 • 4-6**

			Total	3-Ptr		Re	boun	ds							
##	Player	F	G-FGA	FG-FGA	FT-FTA	Off	Def	Tot	PF	TP	Α	TO	Blk	Stl	Min
02	SNEAD, Antwone	*	3-8	0-0	4-7	4	5	9	4	10	3	0	1	1	32
03	DANIELS, Nick	*	0-1	0-0	0-0	0	0	0	3	0	0	2	1	0	13
10	PLACKEMEIER, Zach	*	6-11	3-4	4-4	1	1	2	1	19	2	2	0	0	40
12	BOTTS, Ben	*	4-11	1-4	7-7	1	1	2	1	16	0	0	0	0	40-
31	YEARBY, Deilvez	*	8-13	0-0	7-12	5	5	10	3	23	1	8	4	2	32
04	GAINES, Frank		1-3	0-1	1-3	0	1	1	3	3	0	0	0	0	10
05	RICHIE, Aaron		0-1	0-1	0-0	0	0	0	0	0	0	0	0	0	4
11	PECKINPAUGH, John		1-8	0-2	2-2	2	4	6	5	4	1	0	0	0	26
24	KOVALOV, Oleg		0-1	0-0	0-0	0	0	0	2	0	0	1	0	0	3
	Team					2	1	3							
	Totals		23-57	4-12	25-35	15	18	33	22	75	7	13	6	3	200

FG % 1st Half: 10-28 35.7% 2nd half: 13-29 44.8% Game: 23-57 40.4% 3FG % 1st Half: 2-6 33.3% 2nd half: 2-6 33.3% Game: 4-12 33.3% FT % 1st Half: 10-18 55.6% 2nd half: 15-17 88.2% Game: 25-35 71.4% Deadball Rebounds 4

Officials: Bryan Anslinger, Mike Foote, Pic Russell Technical fouls: Valparaiso-WOOD, Brandon. IPFW-None.

Attendance: 1891

Score by periods	1st	2nd	Total
Valparaiso	30	42	72
IPFW	32	43	75

Off In 2nd Fast **Points** Paint T/O Chance Break Bench **VALPO** 38 20 0 11 11 **IPFW** 28 23 19 0 7

Last FG - VALPO 2nd-04:11, IPFW 2nd-00:26. Largest lead - VALPO by 11 2nd-06:11, IPFW by 6 1st-06:27. Score tied - 7 times. Lead changed - 17 times.

# 2009-2010 Valparaiso Basketball Valparaiso Points-Rebounds-Assists (as of Dec 26, 2009) All games

				01	04	05	10	11	14	15
Opponent	Date	Score		ROGERS,MIC	JOHNSON,CO	WITT, CAMER	MCPHERSON,	SHELTON,NI	LITTLE,HOW	BUGGS,ERIK
at Ball State	11/13/09	78-88	L	6-2-1	21-9-0	0-1-1	11-3-6	DNP	10-3-0	0-0-1
at #6/4 North Carolina	11/15/09	77-88	L	0-1-2	7-5-4	0-1-4	20-2-0	DNP	2-4-0	0-0-0
IU-SOUTH BEND	11/19/09	78-56	W	4-6-0	16-12-1	0-0-0	25-1-2	0-0-0	11-4-2	5-2-3
at #2/2 Michigan State	11/22/09	60-90	L	4-4-1	16-2-1	0-0-0	9-2-3	2-0-0	2-6-3	DNP
at Georgia Southern	11/27/09	97-89	W	7-1-0	14-5-2	2-1-1	10-3-6	DNP	6-4-4	0-0-2
vs Troy	11/28/09	64-80	L	0-0-0	11-8-0	6-3-2	6-1-3	0-0-0	2-2-0	2-2-4
vs Arkansas-Fort Smith	11/29/09	86-74	W	9-1-1	26-9-2	2-0-0	18-2-4	DNP	10-5-3	3-3-3
at #23/20 Butler	12/5/09	67-84	L	12-2-2	17-5-2	DNP	6-2-3	DNP	14-2-3	DNP
at #5/5 Purdue	12/09/09	62-86	L	7-2-1	11-4-2	0-2-0	4-0-1	0-0-0	1-3-0	DNP
TOLEDO	12/12/09	81-49	W	9-3-1	15-9-1	2-2-1	15-1-3	0-0-1	5-3-0	DNP
CONCORDIA (WIS.)	12/19/09	83-57	W	11-5-3	20-5-1	2-2-0	8-5-1	0-1-0	2-6-5	DNP
at IPFW	12/22/09	72-75	L	2-1-0	22-8-0	0-1-0	8-1-2	DNP	5-7-0	DNP

				20	23	32	33	42	45
Opponent	Date	Score		KURTH,TOMM	KENNEY,MAT	WOOD,BRAND	HALVORSEN,	MILOSEVIC,	BROEKHOFF,
at Ball State	11/13/09	78-88	L	0-1-5	2-2-2	25-5-2	0-0-0	DNP	3-0-0
at #6/4 North Carolina	11/15/09	77-88	L	3-0-0	8-3-3	30-1-0	DNP	0-0-0	7-1-1
IU-SOUTH BEND	11/19/09	78-56	W	3-1-0	0-2-1	12-3-0	2-0-0	0-1-2	0-2-2
at #2/2 Michigan State	11/22/09	60-90	L	0-1-1	0-2-2	24-2-0	0-2-0	0-1-0	3-1-1
at Georgia Southern	11/27/09	97-89	W	0-0-0	2-1-2	39-9-3	DNP	3-2-1	14-5-2
vs Troy	11/28/09	64-80	L	0-2-2	11-0-2	19-4-0	1-0-2	4-3-0	2-2-1
vs Arkansas-Fort Smith	11/29/09	86-74	W	DNP	2-3-7	12-7-3	DNP	2-1-0	2-1-1
at #23/20 Butler	12/5/09	67-84	L	6-1-2	3-1-0	7-1-2	0-0-0	0-2-0	2-2-0
at #5/5 Purdue	12/09/09	62-86	L	3-0-2	9-3-2	21-9-1	1-2-0	0-0-0	5-2-0
TOLEDO	12/12/09	81-49	W	4-4-2	5-3-2	13-5-6	4-0-1	0-1-0	9-2-0
CONCORDIA (WIS.)	12/19/09	83-57	W	0-3-4	0-1-4	21-6-6	0-2-2	2-0-0	17-8-1
at IPFW	12/22/09	72-75	L	3-6-1	2-2-1	23-6-1	DNP	DNP	7-2-4